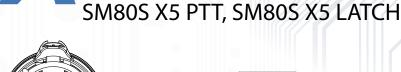
## ELDEKAUDIO® Technical Drawing Halo, Switch and LED control



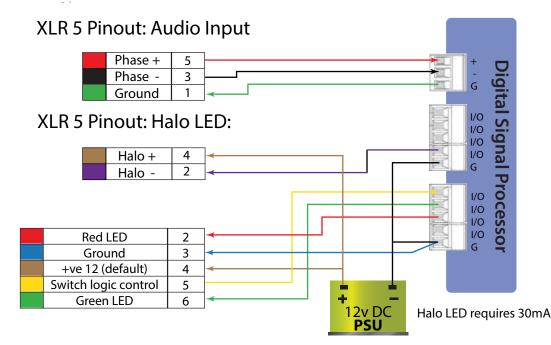


XLR 5



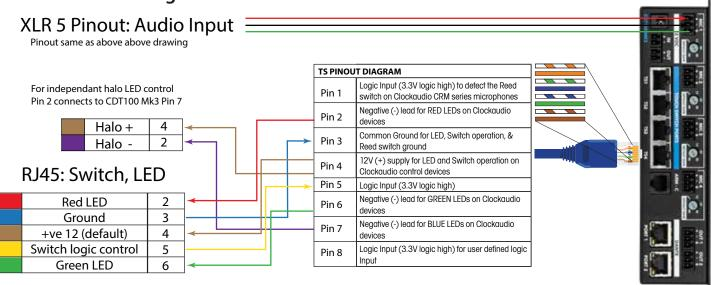
**RJ45** 

## DSP, Control System and/or Logic box Wiring



**SM80S X5** 

## CDT 100 MK3 Wiring



**Disclaimer**: These drawings will work with Clockaudio products as suggested, they are recommandations for basic connections needed for DSP, control systems and/or GPIO boxes. Please note that not all GPIO functionalities across different brands are the same. When installing any Clockaudio product with a third party device, procedures must be followed in accordance to third party manufacturer specifications.